

AN ECO WINDOW SYSTEMS BRAND


THE PGT INNOVATIONS FAMILY OF BRANDS







window systems[®] TIMARTIN







MOST TRUSTED SOURCE FOR IMPACT SOLUTIONS

We are a Miami company with a local focus and an entrepreneurial spirit. We offer advanced impact solutions made in South Florida to help our partners meet the needs of their customers and grow their businesses. Efficiency and ease are central to everything we do: from delivering a streamlined collection of windows and doors to providing friendly and knowledgeable service.

DESIGNED FOR SOUTH FLORIDA HOMES

At Eco Window Systems, we are connected to the area, and we understand the conditions – for weather and business. Our focus is being the most trusted local source for quality impact solutions, serving builders, contractors and homeowners in the South Florida region.

- Heavy-gauge aluminum T6 alloy profile
- Clear, Gray, Bronze, Green, Azuria, Obscure (White Interlayer)
- · Stainless steel assembly screws
- Sweep locks
- Double weather-stripping
- Block & tackle balances
- Weep Holes
- Flange Frame



E50



MAXIMUM

FRAME

Available in White and Bronze

FRAME DEPTH: 2 1/8" WIDTH: 53 1/8" HEIGHT: 76" MAX SIZE: 44" x 76" DESIGN PRESSURE: +55/-60 psf

STANDARD FEATURES

- 5/16" HS/HS
- Florida Product Approval: Large Missile

- Energy efficient LoE Coatings
- Available Mutins:
 - 1″ Flat-Flat
 - 1″ Ogee-Flat
 - Available in Colonial, Brittany 6, Brittany 9
- Egress sash locks

E100



MAXIMUM

FRAME DEPTH: 2 ³/₄" **WIDTH:** 53 ¹/₈"

HEIGHT: 76"

MAX SIZE: 53 1/8" x 76" (LMI)

37" x 63" (SMI)

(LARGE MISSILE) DESIGN PRESSURE: +75/-90 psf

FRAME

Available in White, Bronze, Black, Clear Anodized

STANDARD FEATURES

- 5/16" HS/HS
- Ultra-lift balances
- NFRC Certified
- Florida Product Approval: Large Missile and Small Missile

OPTIONAL

- 7/16" HS/HS and 3/4" HS/HS
- Energy efficient LoE Coatings
- Laminated insulating glass with argon
- Equal leg adapter
- Egress sash locks
- Unequal lites

- Extruded double-applied 1" colonial muntins
- Available Mutins:
 - 1" Flat-Flat
 - 1" Ogee-Flat
 - Available in Colonial, Brittany 6, Brittany 9

E150



MAXIMUM

FRAME DEPTH: 3 3/8"

WIDTH: 53 1/8"

HEIGHT: 96"

MAX SIZE: 53 1/8" x 96" (LMI) 42" x 96" (SMI)

(LARGE MISSILE) DESIGN PRESSURE: +80/-120 psf

FRAME

Available in White, Bronze, Clear Anodized

STANDARD FEATURES

- 7/16" HS/HS
- Ultra-lift balances
- Florida Product Approval: Large Missile and Small Missile

OPTIONAL

- 15/16" TMP/HS
- Energy efficient LoE Coatings
- Laminated insulating glass with argon
- Equal leg adapter
- Egress sash locks
- Unequal lites

- Extruded double-applied 1" colonial muntin
- Available Mutins:
 - 1″ Flat-Flat
 - 1″ Ogee-Flat
 - Available in Colonial, Brittany 6, Brittany 9

5

- Heavy-gauge aluminum T6 alloy
- Clear, Gray, Bronze, Green, Azuria, Obscure (White Interlayer)
- · Stainless steel assembly screws
- Sweep locks
- Double weather-stripping
- Extruded aluminum snap-on glazing beads
- Bottom Weep Holes
- Flange Frame



E60



MAXIMUM

FRAME DEPTH: 2 1/8" WIDTH: 74 1/8" HEIGHT: 63" MAX SIZE: 74 1/8" x 63" (LARGE MISSILE) DESIGN PRESSURE: +55/-60 psf

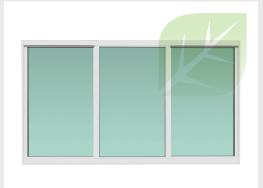
FRAME

- Available in White and Bronze
- Ideal for larger openings

STANDARD FEATURES

- 5/16" HS/HS
- 2-panel configuration (OX/XO)
- Florida Product Approved: Large Missile

- Energy efficient LoE Coatings
- Egress sash locks
- Extruded double-applied 1" colonial muntins
- Available Mutins:
 - 1″ Flat-Flat
 - 1″ Ogee-Flat
 - Available in Colonial, Brittany 6, Brittany 9



MAXIMUM

FRAME DEPTH: 2 ³/4"

WIDTH: 111"

HEIGHT: 63"

MAX SIZE:

72" x 60" (XO) 108" x 60" (XOX3) 72" x 60" (XOX4)

(LARGE MISSILE) DESIGN PRESSURE: +80/-90 psf

FRAME

FRAME

Clear Anodized

Available in White, Bronze,

- Available in White, Bronze, Black, Clear Anodized
- Ideal for larger openings

STANDARD FEATURES

- 5/16" HS/HS
- Bronze Rollers
- 2- & 3-Panel configurations
- Florida Product Approval: Large Missile and Small Missile
- NFRC Certified

OPTIONAL

- 3⁄4" TMP/HS, 7⁄16" ANN/ANN, 3⁄4" ANN/ANN, and 3⁄4" TMP/ANN
- Energy efficient
 LoE Coatings
- Glass with argon or air-filled space
- Equal leg adapter
- Egress sash locks

- Unequal lites
- Extruded double-applied 1" colonial muntins
- Available Mutins:
 - 1" Flat-Flat
 - 1″ Ogee-Flat
 - Available in Colonial, Brittany 6, Brittany 9

E250



MAXIMUM

FRAME DEPTH: 3 3/8"

WIDTH: 144"

HEIGHT: 63"

MAX SIZE:

61" x 76" (XO) 92" x 76" (XOX3) 120" x 76" (XOX4)

(LARGE MISSILE) DESIGN PRESSURE: +80/-90 PSF

STANDARD FEATURES

- 7/16" HS/HS
- Wide range of styles and sizes including XO,OX, XOX, unequal or equal
- 2- & 3-Panel configurations
- Florida Product Approval: Large Missile and Small Missile

OPTIONAL

- ¹⁵/16" TMP/HS
- Energy efficient LoE Coatings
- Laminated insulating glass with air-filled space
- Equal leg adapter
- Extruded double-applied 1" colonial muntins

- Available Mutins:
 - 1" Flat-Flat
 - 1″ Ogee-Flat
 - Available in Colonial, Brittany 6, Brittany 9

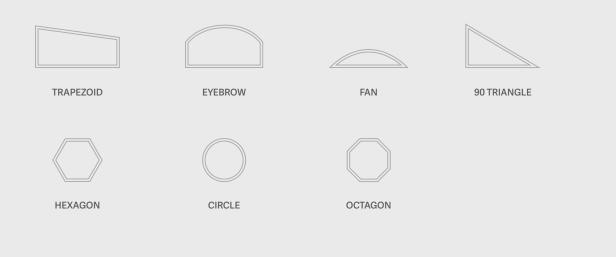
7

Fixed

STANDARD FEATURES

- Heavy-gauge aluminum T6 alloy
- · Stainless steel assembly screws

SAMPLE OF DESIGNER ARCHITECTURAL SHAPES



E70



MAXIMUM

FRAME DEPTH: 2 1/8" WIDTH: 60" HEIGHT: 104" MAX SIZE: 32" x 104" DESIGN PRESSURE: +60/-60 psf

FRAME


Available in White, Bronze

STANDARD FEATURES

- 5/16" HS/HS
- Clear, Gray, Bronze, Green, Azuria, Obscure (White Interlayer)
- Florida Product Approval: Large Missile

- Energy efficient LoE Coatings
- Extruded double-applied 1" colonial muntins
- Available Mutins:
 - 1″ Flat-Flat
 - 1″ Ogee-Flat
 - Available in Colonial, Brittany 6, Brittany 9
- Architectural shapes

E300



MAXIMUM

FRAME DEPTH: 2 ³/4"

WIDTH: 72"

HEIGHT: 120"

MAX SIZE:

36" x 120" (LMI) 24" x 120" (SMI)

(LARGE MISSILE) DESIGN PRESSURE: +80/-90 psf

FRAME

FRAME

Clear Anodized

Available in White, Bronze,

Available in White, Bronze, Black, Clear Anodized


STANDARD FEATURES:

- 7/16" HS/HS
- Concealed fasteners
- Clear, Gray, Bronze, Green, Azuria, Obscure (White Interlayer)
- Flange frames
- Florida Product Approval: Large Missile and Small Missile

OPTIONAL:

- Equal leg adapter
- Energy efficient LoE coatings
- Extruded double-applied 1" colonial muntins
- Available Muntins:
 - 1" Flat-Flat
 - 1″ Ogee-Flat
 - 1" Ogee-Ogee
 - Available in Colonial, Brittany 6, Brittany 9
- Architectural shapes

E350



MAXIMUM

FRAME DEPTH: 3 3/8" WIDTH: 72" HEIGHT: 120"

MAX SIZE: 54" x 120" (LMI) 48" x 84" (SMI)

(LARGE MISSILE) DESIGN PRESSURE: +75/-105 psf (w/SGP)

STANDARD FEATURES

- 7/16" HS/HS
- Concealed fasteners
- Clear, Gray, Bronze, Green, Azuria, Obscure (White Interlayer)
- Flange frame
- Florida Product Approval: Large Missile and Small Missile


OPTIONAL

- 15/16" TMP/HS
- Energy efficient LoE coatings
- Extruded double-applied 1" colonial muntins
- Glass with argon

- Available Mutins:
 - 1" Flat-Flat
 - 1″ Ogee-Flat
 - Available in Colonial, Brittany 6, Brittany 9
- Architectural shapes

9

- Heavy-gauge aluminum T6 alloy
- Clear, Gray, Bronze, Green, Azuria, Obscure (White Interlayer)
- · Stainless steel assembly screws
- Double weather-stripping
- · Extruded snap-on glazing beads
- Flange Frame



OUTSWING E500



MAXIMUM

FRAME DEPTH: 2 ³/4"

WIDTH: 37"

HEIGHT: 76"

MAX SIZE:

37" x 76" (LMI) 30" x 70" (SMI)

DESIGN PRESSURE: +70/-75 psf

FRAME

Available in White, Bronze, Black, Clear Anodized

STANDARD FEATURES

- 5/16" HS/HS
- Stainless steel operator
- · Multipoint lock
- Nesting handle
- NFRC Certified

• Florida Product Approval: Large Missile and Small Missile

• Energy efficient LoE coatings

OPTIONAL

- Equal leg adapter
- · Glass with argon
- Extruded double-applied 1" colonial muntins

• 7/8" TMP/HS and 7/16" HS/HS

- Available Mutins:
 - 1" Flat-Flat
 - 1″ Ogee-Flat
 - 1" Ogee-Ogee
 - Available in Colonial, Brittany 6, Brittany 9

FIXED E550



MAXIMUM

FRAME DEPTH: 2 ³/4"

WIDTH: 66"

HEIGHT: 96"

MAX SIZE: 42" x 96" (7/16" ORIG)

(LARGE MISSILE) DESIGN PRESSURE: +70/-75 psf

FRAME

Available in White, Bronze, Clear Anodized

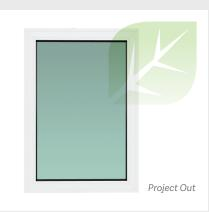
STANDARD FEATURES

- 7⁄16" HS/HS
- NFRC Certified
- Florida Product Approval: Large Missile and Small Missile

OPTIONAL

- 7/8" TMP/HS
- Energy efficient
 LoE coatings
- Equal leg adapter
- Glass with argon
- Extruded double-applied 1" colonial muntins
- Available Muntins:
 - 1" Flat-Flat
 - 1″ Ogee-Flat
 - Available in Colonial, Brittany 6, Brittany 9

PROJECT OUT E560



MAXIMUM

FRAME DEPTH: 2 ³/₄" WIDTH: 53 ¹/₈" HEIGHT: 53 ¹/₈" MAX SIZE: 53 ¹/₈" x 37" DESIGN PRESSURE: +70/-70 psf

FRAME

Available in White, Bronze, Clear Anodized

STANDARD FEATURES

- 5/16" HS/HS
- · Center-mounted operator with nesting handle
- Dual camlocks
- Florida Product Approved: Large Missile

- 7/8" TMP/HS
- Energy efficient LoE coatings
- Equal leg adapter
- · Glass with argon
- Available Mutins:
 - 1" Flat-Flat
 - 1″ Ogee-Flat
 - Available in Colonial, Brittany 6, Brittany 9

- 4" frame depth
- Concealed installation screws
- Available with 3-point, multi-point lock
- Available with single & double door configuration
- Heavy-gauge aluminum T6 alloy
- Clear, Gray, Bronze, Green, Azuria, Obscure (White Interlayer)
- · Pre-hung door ready to install
- · Extruded aluminum snap-on glazing beads
- Double weatherstripping



E600



MAXIMUM

WIDTH: (X) 39 ³/₄" (XX) 76" (OXXO) 148" **HEIGHT:** 98"

MAX SIZE:

39 ³⁄₄" x 98" (X) 76" x 98" (XX) 148" x 98" (OXXO)

DESIGN PRESSURE: +70/-75 psf

FRAME

Available in White, Bronze, Black, Clear Anodized

STANDARD FEATURES

- 5/16" HS/HS
- NFRC certified
- Prep for handle & deadbolt
- Outswing only
- 4 ³/₄" bottom rail

• Florida Product Approved: Large Missile and

Small missile

colonial muntins • High bottom rail (8 ¹/₄")

- Sidelites
- Energy efficient LoE coatings

• 7/16" HS/HS and 3/4" TMP/HS

• Aluminum applied 4 ¼"

• Glass with argon

- Available Mutins:
 - 1" Flat-Flat
 - 1″ Ogee-Flat
 - 1" Ogee-Ogee
 - 2 ½" Flat-Flat
 - 4 ¼″ Plain Ogee-Flat
 - Available in Colonial, Brittany 6, Brittany 9



DECORATIVE OPTIONS



For more decorative door options visit: ecowindowsystems.com/resources

E850



• Extruded snap-on

• 2¹/₂", 4¹/₄" colonial muntins

glazing bead

MAXIMUM

FRAME DEPTH: 5" **WIDTH:** (X) 45 %16" (XX) 87 ½" **HEIGHT:** 120" w/transom 132" **DESIGN PRESSURE:** +80/-80 psf

FRAME


Available in White, Bronze, Clear Anodized

STANDARD FEATURES

- 9/16" HS/HS
- 3-point lock active leaf/ 2-point lock inactive leaf
- 1 ⁵/₈" Residential bumper threshold
- Florida Product Approval: Large Missile

- Integral transom
- 10" bottom rail
- Energy efficient LoE coatings
- Glass with argon
- Available Mutins:
 - 2 ½" Flat-Flat
 - 4 ¼″ Plain Ogee-Flat
 - Available in Colonial

E950



MAXIMUM

FRAME DEPTH: 4" WIDTH: (X) 39 3/4" (XX) 76 1/8" HEIGHT: 108" DESIGN PRESSURE: +60/-70 psf

FRAME

Available in White, Bronze, Clear Anodized

STANDARD FEATURES

- 7/16" HS/HS
- 3-point lock active leaf/2-point lock inactive leaf
- Residential threshold
- Florida Product Approval: Large Missile

- 1" TMP/HS
- Energy efficient LoE coatings
- Glass with argon
- Sidelite


- Available Mutins:
 - 1" Flat-Flat
 - 1″ Ogee-Flat
 - 1" Ogee-Ogee
 - 2 ½″ Flat-Flat
 - 4 ¼″ Plain Ogee-Flat
 - Available in Colonial, Brittany 6, Brittany 9



- Heavy-gauge aluminum T6 alloy
- Concealed installation screws
- Clear, Gray, Bronze, Green, Azuria, Obscure (White Interlayer)
- Double weatherstripping



E700



MAXIMUM

WIDTH: 54" HEIGHT: 108" MAX PANEL SIZE: 48" x 108" or 54" x 96" DESIGN PRESSURE: +70/-75 psf

FRAME

Available in White, Bronze, Black, Clear Anodized


STANDARD FEATURES

- 7/16" HS/HS
- Dual-point lock assembly
- 1" sill riser: (not water rated)
 2" sill riser: 47 psf
 2 3/4" sill riser: 70 psf
- NFRC Certified

 Florida Product Approval: Large Missile and Small Missile

- 1" TMP/HS
- Glass with argon
- Energy efficient
 LoE coatings
- E700-3 available in pocket configuration
- Available Mutins:
 - 1" Flat-Flat
 - 1″ Ogee-Flat
 - Available in Colonial, Brittany 6, Brittany 9

E750/755



MAXIMUM

WIDTH: 108"

HEIGHT: 96"

MAX SIZE: 60" x 96" or 48" x 120" (Panel Width x Frame Height)

DESIGN PRESSURE: +70/-130 psf with reinforced astragal

FRAME

Available in White, Bronze, Clear Anodized

STANDARD FEATURES

- 7/16" HS/HS
- Florida Product Approval: Large Missile and Small Missile
- Dual-point locking system
- Reinforced astragal

OPTIONAL

- Energy efficient LoE coatings
- Available Mutins:
 - 1" Flat-Flat
 - 1" Ogee-Flat
 - 1" Ogee-Ogee
 - Available in Colonial, Brittany 6, Brittany 9

E760



PANEL SIZES

PANEL HEIGHT: Over 120" to 144" MAX NOMINAL PANEL WIDTH: 48"

FRAME

Available in White, Bronze, Black

STANDARD FEATURES

- 4" Standard bottom rail w/ optional 9" bottom rail for French-door look
- Dual-point locking mechanism provides added security by restricting panels from being lifted off the tracks
- · Standard with ogee bead
- Heavy-duty tandem rollers allow easy opening with just your fingertips
- Hidden installation and assembly screws for a sleek, finished appearance

- Up to eight glass door panels move horizontally along lower tracks
- Expansions of up to 32' for uninterrupted views and a great source of natural light

Pivot

STANDARD FEATURES

- Heavy gauge aluminum T6 loyofile
- Double Weatherstripping
- 1/2" Threshold
- Stainless Steel assembly screws



E1500



MAXIMUM

WIDTH: 60"

HEIGHT: 109 7/16 (door only) 144" (door and transom)

MAX SIZE: 156-34" x 144" (OXO with Transom)

FRAME DEPTH: 4 %16"

MAX SIZE: 60" x 144" with transom 60" x 110 5%" without transom

HEIGHT: 120" w/transom 132" DESIGN PRESSURE: +60/-60 psf

FRAME Available in White, Bronze

STANDARD FEATURES

- 7/16" HS/HS
- Florida Product Approval: Large Missile

OPTIONAL

• 1" TMP/HS


- Glass with air-filled space
- 9" High bottom rail
- Matching Sidelites/Transoms



DOORS Garage & Bifold

STANDARD FEATURES

• Heavy-gauge aluminum T6 alloy



GARAGE DOORS: E850-12, AND E850-16



MAXIMUM

WIDTH: 192"

HEIGHT: 4 section door= 96" 6 section door= 144"

MAX SIZE: 192" x 144" DESIGN PRESSURE: +40/-45 psf

FRAME

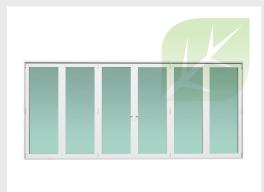
Available in White, Bronze, Black, Clear Anodized

STANDARD FEATURES

- 5/16" HS/HS
- Belt drive door opener
- Support brackets at each track
- Florida Product Approved: Large Missile

- Aluminum slat insert
- Chain drive door opener

BIFOLD E900



MAXIMUM

FRAME DEPTH: 4" **WIDTH:** 39 %16" **HEIGHT:** 108" **MAX SIZE:** 240 3/4" x 108" **MAX WIDTH:** 240 3/4" x 108" **DESIGN PRESSURE:** +60/-60 psf

FRAME

Available in White, Bronze, Clear Anodized

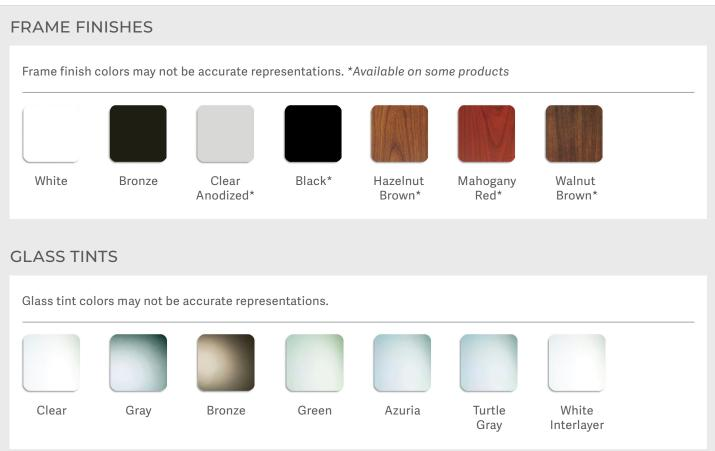
STANDARD FEATURES

- 7/16" HS/HS
- 2-point locking system in each folding door
- 3-point locking system in active door
- Up to 10 panels
- Outswing configuration
- Clear, Gray, Bronze, Green, Azuria, Obscure (White Interlayer)
- 1/2" Commercial saddle
- (ADA) or 2 ¼″ residential bumper threshold
- Florida Product Approval: Large Missile

- 1" TMP/HS
- Energy efficient LoE coatings
- Laminated insulating glass with argon









BENEFITS OF WORKING WITH ECO RESIDENTIAL

- Specification writing
- Optimized Product selection (Performance, Aesthetic Design Intent, and Project Budget)
- Custom product
 design consultation
- Code compliance assessment (ADA, Turtle, Energy)
- Engineering Support

- Site specific testing
- LEED assistance
- Material samples (Corners to full Mock-ups)
- Professional Project
 Management
- Jobsite deliveries
- In House Service Techs
- Service/ Quality Control field visits

- Delivery on time and complete
- Robust Warranty Transferability, Residential Intruder protection, etc





INVENT. BUILD. DELIVER.

A national manufacturer of premium windows and doors whose technically advanced products can withstand some of the toughest weather conditions on earth and are revolutionizing the way people live by unifying indoor and outdoor living spaces.

THE PGT INNOVATIONS FAMILY OF BRANDS



ECOWINDOWSYSTEMS.COM | 8502 NW 80 STREET, MEDLEY, FL 33166 ©2022 ECO RESIDENTIAL PRODUCTS. A PGT INNOVATIONS BRAND.